HOW TO MAKE PAYMENT

1. Click on "Make Payment" button to proceed for paying the application fee.

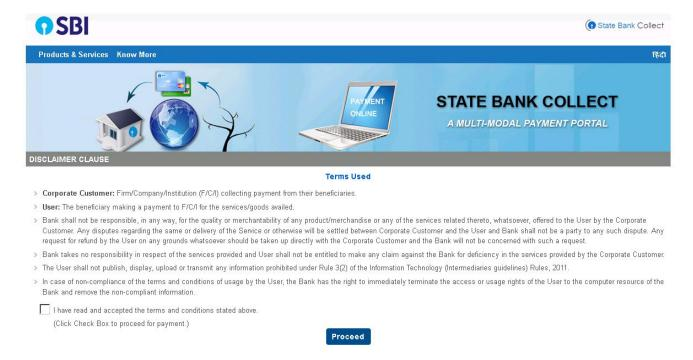
For SBI Payment Portal
Note. Payment must be made to Registrar General, High Court of Karnataka with Application Number starting with HCK19(16 characters). Do not pay on any other numbers. If you pay, it cannot be considered.
SC/Cat-I and Physically Challenged have to pay Rs 100/- (Rupees One Hundred Only).
Others have to pay Rs 250/- (Rupees Two Hundred and fifty Only).
E:
1.Payment has to be made on Application Number starts with Ex. (HCK19XXXXXXXXXX) 16 characters at SBI Payment Portal, By clicking on Make Payment button.
2.Success/ failure in payment has to be confirmed by the candidates themselves with SBI Branch as shown in below link.
3.If the candidate enters wrong/mismatch Application number and also for failure of payments, High Court of Karnataka is not responsible and no further communication is entertained.

Applicants shall read and understand "Guidelines for payment" carefully.

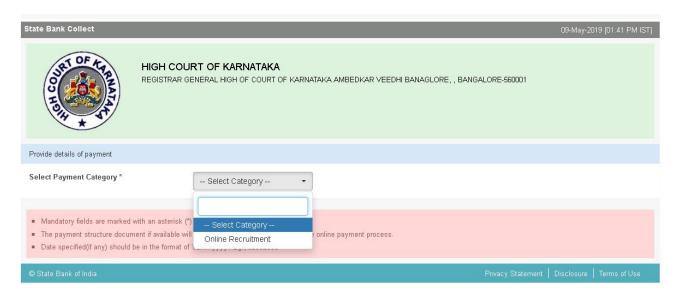
Karnataka Judiciary Online Recruitment, HIGH COURT OF KARNATAKA, BENGALURU.
Guidelines for Mode of Payment
Payment is to be done through State Bank iCollect. Payment of modes are to be accepted like Net Banking (SBI Account Holder only), Credit/Debit Cards of SBI and other Banks also and Challan Form are to be generated SBI online only and submit challan to SBI Branch only.
a. By Clicking MAKE PAYMENT button, page will direct to ONLINE STATE BANK COLLECT Payment. Select Payment Category as ONLINE RECRUITMENT.
Fill up the details such as Name, Application Number, Date of Birth, appropriate fees amount and other details display on page.
a. Please do not leave any extra spaces before,in-between or After the Application No.
b. Please note First three characters should be alphabets in capitals. ie., HCK
c. From 4th to 7th characters should be numerical. ie., 1985
d. From 8th to 10th characters should be alphabets in capitals. ie., DRV
e. Remaining from 11th to 16th characters should be numerical. ie., 000001
For Examples HCK1985DRV000001 (Total 16 characters)
f. After entering all the information in the page, by Clicking on Submit button. Your entered details will be displayed, verify the details and click on Confirm button.
Page will be directed to selection of payment mode - that is Netbanking,Credit/debit card or challan, Screen.
Select your payment mode and complete the payment and save receipt for your future reference.
Online Generation for CHALLAN Form.
If you are paying fee through challan, click on SBI BRANCH under other PAYMENT MODES button. Challan will be generated in PDF format with your fee details by the website. Save the Challan by clicking on link Pre-Acknowledgement Form in PDF
Print the challan, fill other details such as denomination and remit the amount to the nearest SBI- State Bank of India Branch. After payment keep depositor copy for your reference.
Please note the State Bank Collect Reference Number for your reference and SBI Bank has to be Confirm the transaction status of the payment made.
Note. HIGH COURT OF KARNATAKA, BENGALURU does not take any responsibility of transaction failure or data entry mistakes (Application Number) or Double payments.
Once Payement is made, Fee will not be refunded under any circumstance.
ONLINE SBI PAYMENT PORTAL
Application Number : HCK1985DRV000001
Enter the text
as shown in the image*
GO

Under "ONLINE SBI PAYMENT PORTAL", Applicants shall enter correct "Application number" and Captcha. Click on "GO" button to proceed further for making payment.

Applicants shall click and agree to the terms and conditions of SBI Bank collect and click "Proceed" button as shown in below screen.



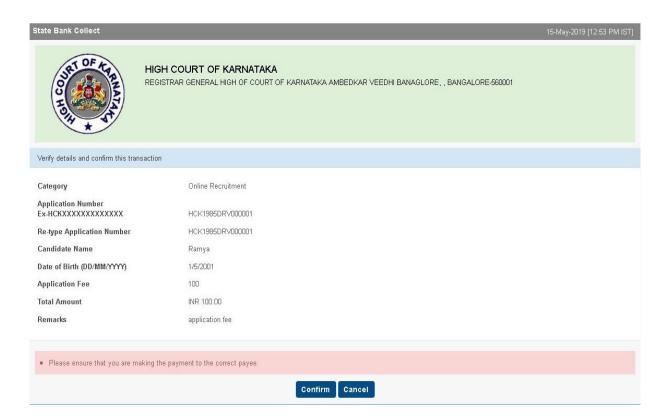
On click of "Proceed" button, the SBI Collect page would be redirected to "REGISTRAR GENERAL, HIGH COURT OF KARNATAKA" SBI Collect page as shown below. Select Payment Category as "ONLINE RECRUITMENT".



After selecting "Online Recruitment" payment category, the below screen would be displayed.

State Bank Collect			09-May-2019 [01:44 PM IST]		
(3)	HIGH COURT OF KARNATAKA EGISTRAR GENERAL HIGH OF COURT O	OF KARNATAKA AMBEDKAR VEEDHI BANAGLORE, , BANGALORE-6600	01		
Provide details of payment					
Select Payment Category *	Online Recruitment				
Application Number Ex-HCKXXXXXXXXXXXXX					
Re-type Application Number *					
Candidate Name *					
Date of Birth (DD/MM/YYY)*					
Application Fee *					
Number must start with "HC	CK000000000000000000000000000000000000	s/ failure in payment has to be confirmed by the candidates themselves were characters). for failure of payments, High Court of Kamataka is not responsible and n			
Please enter your Name, Date of This is required to reprint your e-re	Birth (For Personal Banking) / Incorporat ceipt / remittance(PAP) form, if the need ari	tion (For Corporate Banking) & Mobile Number. ises.			
Name *					
Date Of Birth / Incorporation *					
Mobile Number *					
Enter the text as shown in the in	nage *	D47D5			
Submit Reset Back					

Applicants shall enter Candidate Name correctly as mentioned in online application page. Enter correct Application Number, Retype the Application Number, Enter correct date of birth as mentioned in online application page and select the correct Fee from the list as prescribed for the respective categories. Candidates shall again enter the correct Candidate Name, Date of Birth and Mobile number and captcha as shown in the above screen. Click on "Submit" button to continue. The following screen would be displayed.

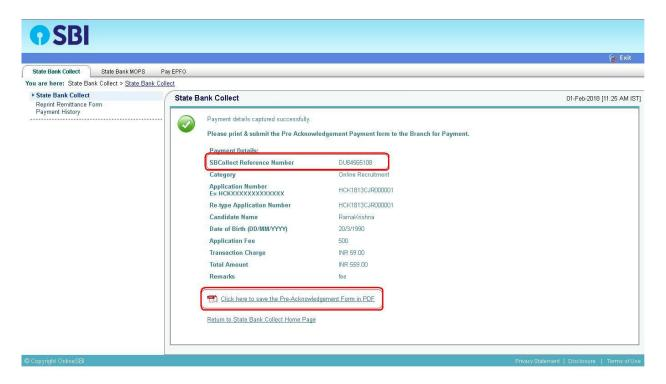


Click on "Confirm" button to proceed further. The following screen would be displayed for selecting Mode of Payment option as shown in below screen. Candidates shall select the convenient mode of payment option to pay application fee.

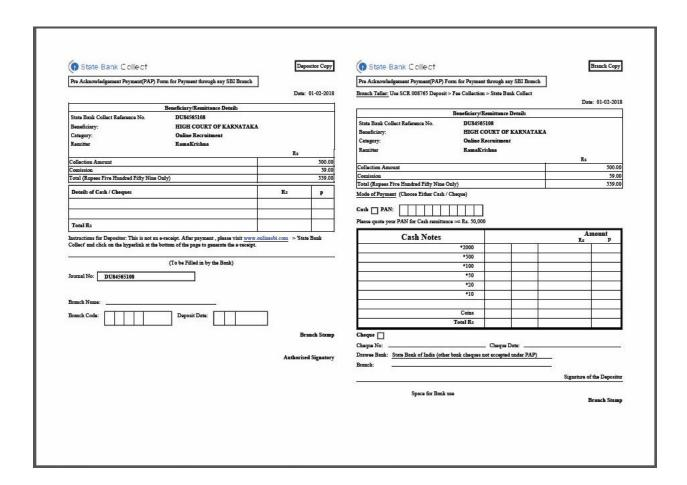


Follow the procedure as prescribed by the bank to make payment through Net Banking and Card Payment. For downloading the State Bank Collect challan form, click "SBI Branch" option under "Other Payment Mode" label. The following screen would be displayed.

NOTE:- Applicants shall note down the SB Collect Reference number without fail for future reference.



Click on pdf link "Click here to save the Pre-Acknowledgement form in Pdf" to download the Challan form as shown below. Applicants shall pay the application fee in any of the SBI branches and Applicants shall secure the Depositor Copy of the Challan and display the same to the authority without fail.

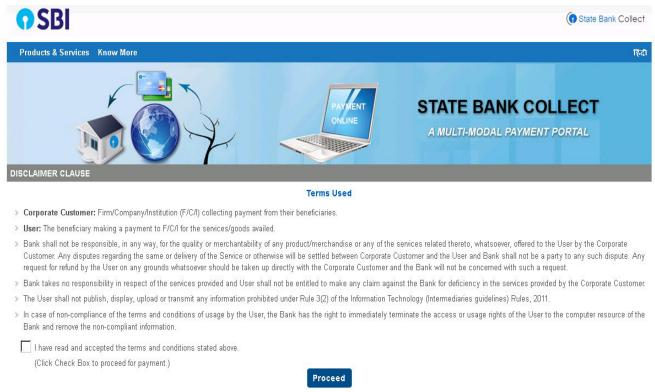


For Payment Confirmation

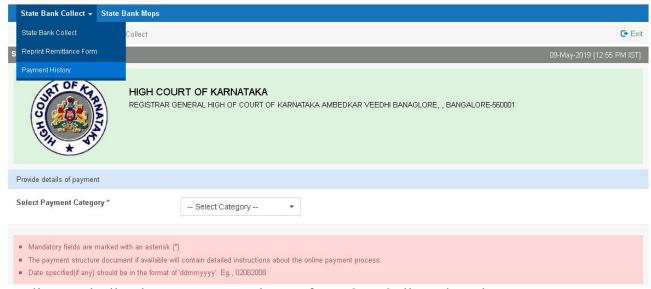
The Applicants shall Click on "Pay-Confirmation" button to proceed payment is success or failure.

B Payment Confirmation

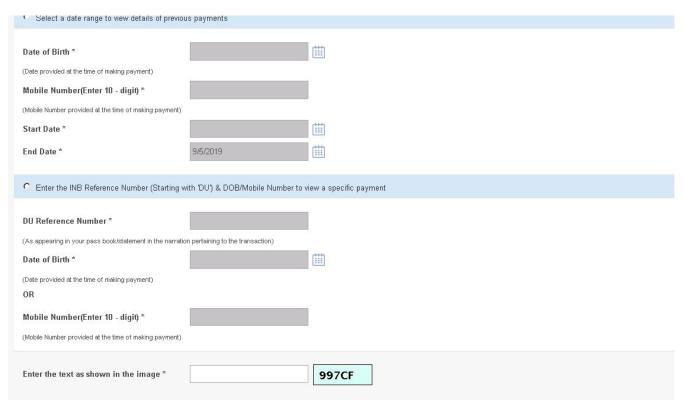
Pay-Confirmation



Applicant shall select the checkbox and click on Proceed button.



Applicant shall select Payment History from SBI Collect dropdown menu as shown above.



Applicants shall enter DU Reference number of SBI payment with date of birth or Mobile no., and Confirm whether payment was paid to the Registrar General, HIGH COURT OF KARNATAKA, Bengaluru.