## **HOW TO MAKE PAYMENT**

1. Click on "Make Payment" button to proceed for paying the application fee.

6	For SBI Payment Portal
	Note. Payment must pay on Register General, High Court of Karnataka with Application Number starting with HCK(16 characters). Do not pay any other numbers, otherwise if you pay it should be rejected.
1	For Preliminary Examination:
	SC/ST/Cat-I have to pay Rs 250/- (Rupees Two Hundred Fifity Only).
	For others Rs 500/- (Rupees Five Hundred Only).
	Note: POP-UPS Windows must be allowed in your browser settings. Make Payment

Applicants shall read and understand "Guidelines for payment" carefully.

## Guidelines for Mode of Payment

Payment is to be done through State Bank iCollect. Payment of modes are to be accepted like Net Banking (SBI Account Holder only), Credit/Debit Cards of SBI and other Banks also and Challan Form are to be generated SBI online only and submit challan to SBI Branch only.

a. By Clicking MAKE PAYMENT button, page will direct to ONLINE STATE BANK COLLECT Payment.

Select Payment Category as ONLINE RECRUITMENT.

Fill up the details such as Name, Application Number, Date of Birth, appropriate fees amount and other details display on page.

- a. Please do not leave any extra spaces before, in-between or After the Application No.
- b. Please note First three characters should be alphabets in capitals, ie., HCK
- c. From 4th to 7th characters should be numerical. ie., 2026
- d. From 8th to 10th characters should be alphabets in capitals. ie., CJR
- e. Remaining from 11th to 16th characters should be numerical. ie., **000001**For Examples **HCK2026CJR000001** (Total 16 characters)

f. After entering all the information in the page, by Clicking on Submit button. Your entered details will be displayed, verify the details and click on Confirm button.

Page will be directed to selection of payment mode - that is Netbanking,Credit/debit card or challan, Screen.

Select your payment mode and complete the payment and save receipt for your future reference.

## Online Generation for CHALLAN Form.

If you are paying fee through challan,click on SBI BRANCH under other PAYMENT MODES button. Challan will be generated in PDF format with your fee details by the website.Save the Challan by clicking on link Pre-Acknowledgement Form in PDF

Print the challan, fill other details such as denomination and remit the amount to the nearest SBI-State Bank of India Branch. After payment keep depositor copy for your reference.

Please note the State Bank Collect Reference Number for your reference and SBI Bank has to be Confirm the transaction status of the payment made.

**Note.**HIGH COURT OF KARNATAKA, BENGALURU does not take any responsibility of transaction failure or data entry mistakes (Application Number) or Double payments.

Once Payement is made, Fee will not be refunded under any circumstance.

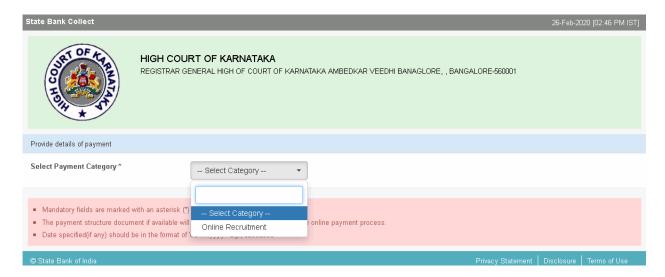
Under "ONLINE SBI PAYMENT PORTAL", Applicants shall enter correct "Application number" and Captcha. Click on "GO" button to proceed further for making payment.

ONLINE SBI PAYMENT PORTAL
Application Number : HCK2026CJR000007
Enter the text
as shown in the image* de8214
GO

Applicants shall click and agree to the terms and conditions of SBI Bank collect and click "Proceed" button as shown in below screen.

DIS	CLAI	MER CLAUSE डिस्क्लेमर क्लॉज़ हिंदी में देखने हेतु <u>यहां क्लिक</u> कर्रे
		Click here to view the disclaimer clause in Hindi
		Terms Used:
	D	Corporate Customer: Firm/Company/Institution (F/C/I) collecting payment from their beneficiaries.
	D	User: The beneficiary making a payment to F/C/I for the services/goods availed.
	D	Bank shall not be responsible, in any way, for the quality or merchantability of any product/merchandise or any of the services related thereto, whatsoever, offered to the User by the Corporate Customer. Any disputes regarding the same or delivery of the Service or otherwise will be settled between Corporate Customer and the User and Bank shall not be a party to any such dispute. Any request for refund by the User on any grounds whatsoever should be taken up directly with the Corporate Customer and the Bank will not be concerned with such a request.
	Þ	Bank takes no responsibility in respect of the services provided and User shall not be entitled to make any claim against the Bank for deficiency in the services provided by the Corporate Customer.
		The User shall not publish, display, upload or transmit any information prohibited under Rule 3(2) of the Information Technology (Intermediaries guidelines) Rules, 2011.
	Þ	In case of non-compliance of the terms and conditions of usage by the User, the Bank has the right to immediately terminate the access or usage rights of the User to the computer resource of the Bank and remove the non-compliant information.
	Γ	I have read and accepted the terms and conditions stated above.  (Click Check Box to proceed for payment.)
		Proceed

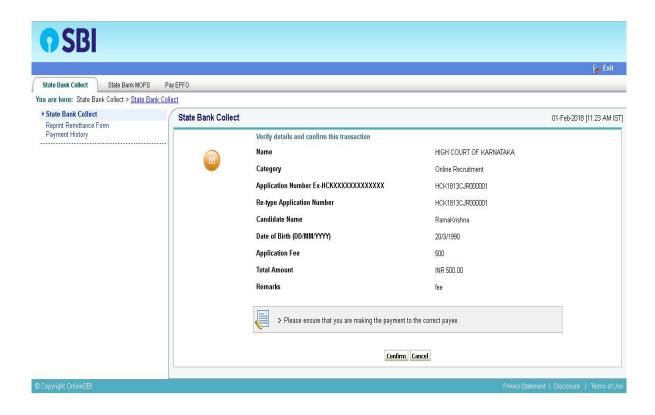
On click of "Proceed" button, the SBI Collect page would be redirected to "REGISTRAR GENERAL, HIGH COURT OF KARNATAKA" SBI Collect page as shown below. Select Payment Category as "ONLINE RECRUITMENT".




After selecting "Online Recruitment" payment category, the below screen would be displayed.



Applicants shall enter Candidate Name correctly as mentioned in online application page. Enter correct Application Number, Retype the Application Number, Enter correct date of birth as mentioned in online application page and select the correct Fee from the list as prescribed for the respective categories. Candidates shall again enter the correct Candidate Name, Date of Birth and Mobile number and captcha as shown in the above screen. Click on "Submit" button to continue. The following screen would be displayed.

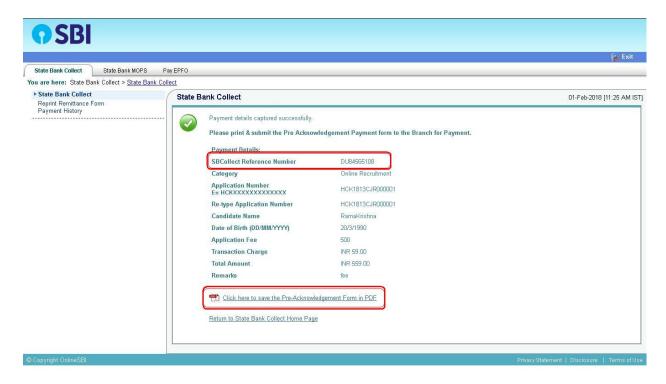


Click on "Confirm" button to proceed further. The following screen would be displayed for selecting Mode of Payment option as shown in below screen. Candidates shall select the convenient mode of payment option to pay application fee.




Follow the procedure as prescribed by the bank to make payment through Net Banking and Card Payment. For downloading the State Bank Collect challan form, click "SBI Branch" option under "Other Payment Mode" label. The following screen would be displayed.

**NOTE**:- Applicants shall note down the SB Collect Reference number without fail for future reference.



Click on pdf link "Click here to save the Pre-Acknowledgement form in Pdf" to download the Challan form as shown below. Applicants shall pay the

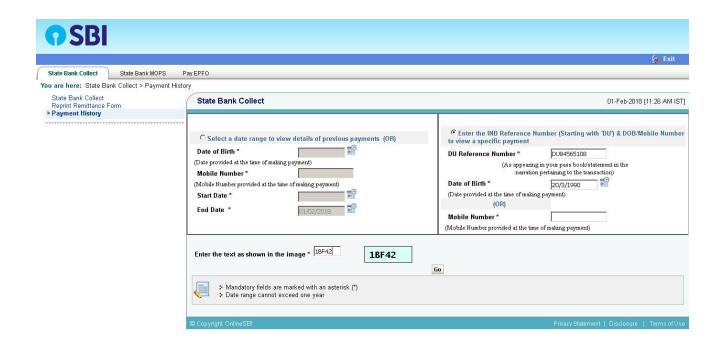
application fee in any of the SBI branches and Applicants shall secure the Depositor Copy of the Challan and display the same to the authority without fail.



## For Payment Confirmation

The Applicants shall Click on "Pay-Confirmation" button to proceed payment is success or failure.





Applicants shall enter DU Reference number of SBI payment with date of birth or Mobile no., and Confirm whether payment was paid to the Registrar General, HIGH COURT OF KARNATAKA, Bengaluru.